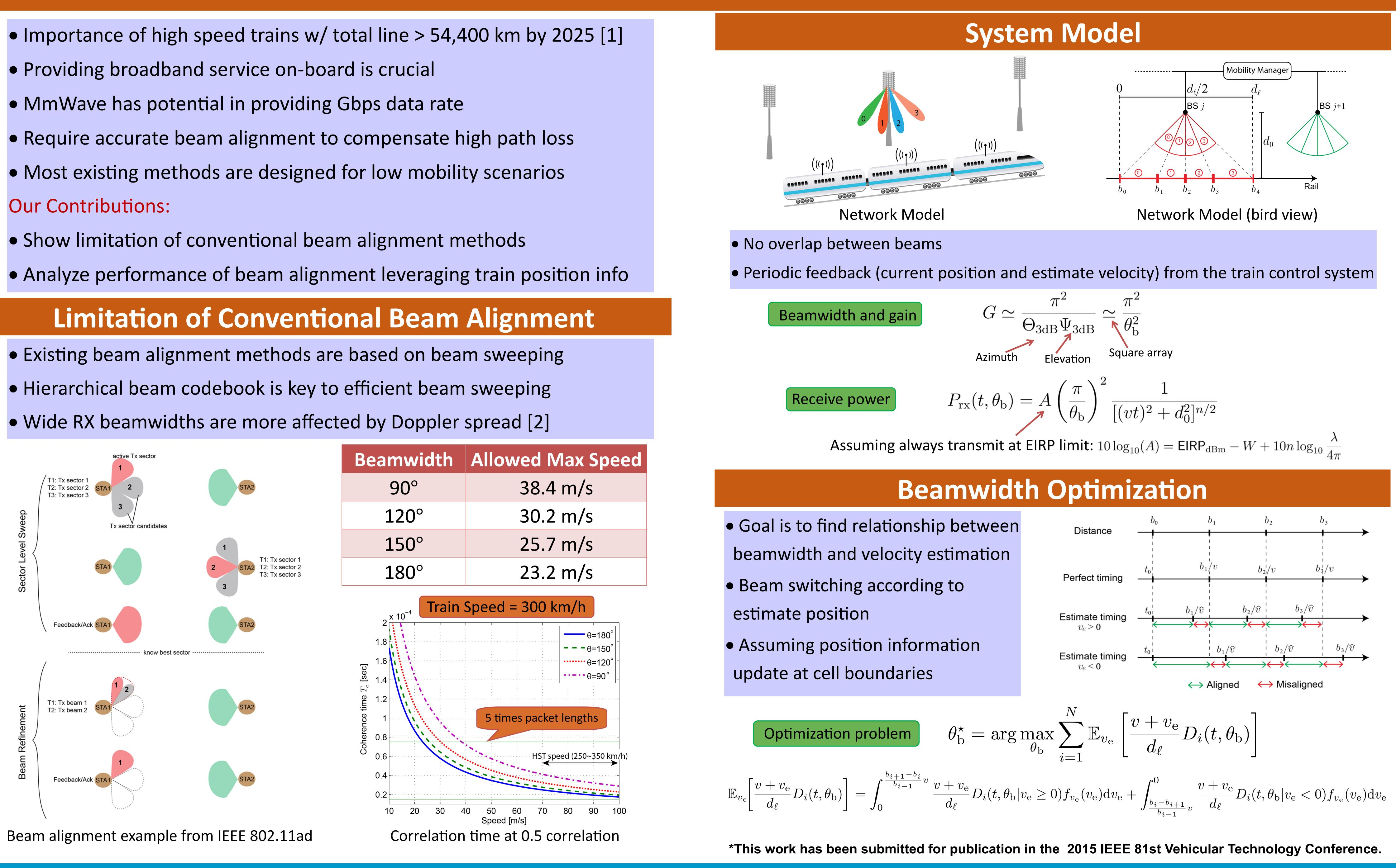
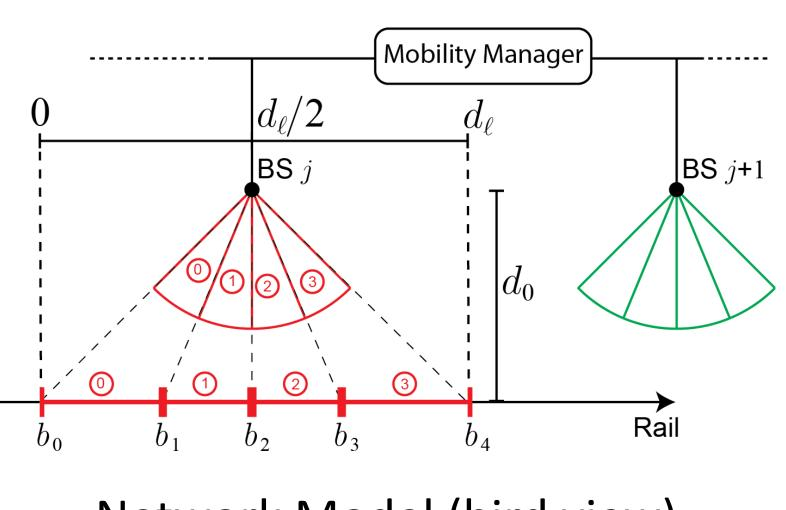


## CENTER FOR TRANSPORTATION Enabling Millimeter Wave Multi-Gbps Wireless Broadband for High Speed Trains Presenters: Vutha Va, Xinchen Zhang, and Robert W. Heath Jr. RESEARCH

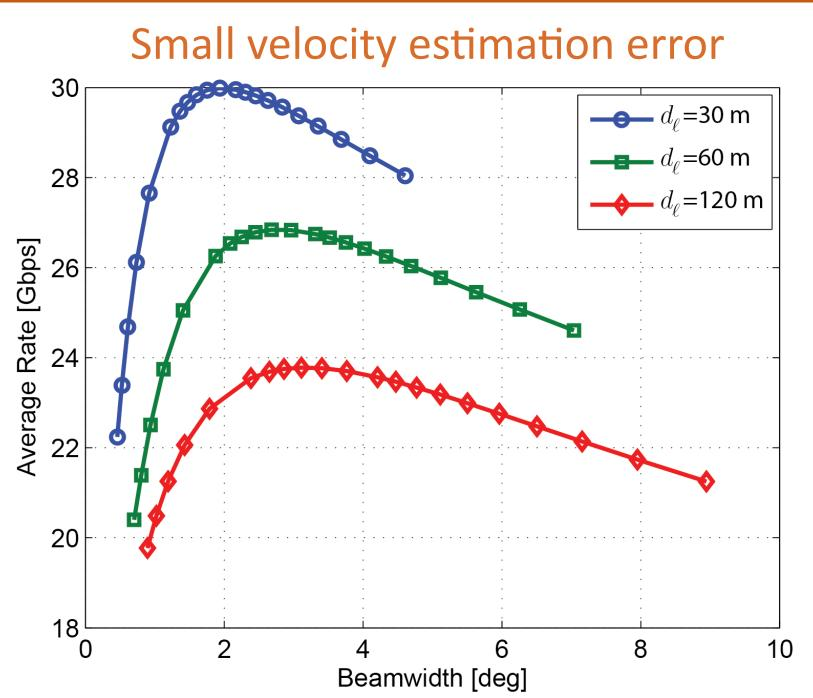
- MmWave has potential in providing Gbps data rate
- **Our Contributions:**



Beam alignment example from IEEE 802.11ad



$$\left(\frac{\pi}{\theta_{\rm b}}\right)^2 \frac{1}{[(vt)^2 + d_0^2]^{n/2}}$$



Parameter	Value
n	2
В	2.16 GHz
frequency	60 GHz
Speed	300 km/h
EIRP (USA)	40 dBm
Noise (dBm)	-174+10log( <i>B</i> )+6

### **Future Work**

- Extend to less predictable
- cases, e.g. cars on highway

[1] International Union of Railways, <u>http://www.uic.org</u> [2] G. D. Durgin and T. S. Rappaport, "Theory of multipath shape factors for small-scale fading wireless channels," IEEE Transactions on Antennas and Propagation, vol. 48, no. 5, pp. 682–693, May 2000

[3] J. Kim and A. F. Molisch, "Enabling Gigabit services for IEEE 802.11ad-capable high-speed train networks," in IEEE Radio and Wireless Symposium (RWS), Jan. 2013, pp. 145–147.



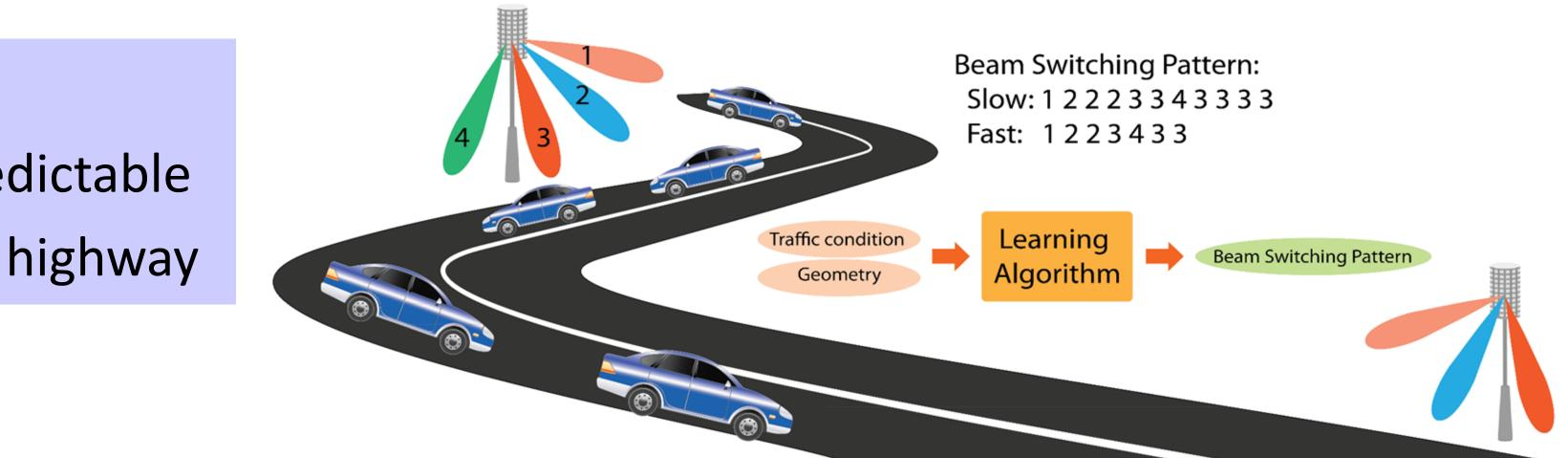
## Numerical Example

# Large velocity estimation error \_\_\_\_\_ *d*<sub>ℓ</sub>=30 m Beamwidth [deg]

- Narrower beams are more sensitive to estimation error and wider beams are needed for larger errors
- Longer inter-BS spacing resulting in larger optimal beamwidth due to accumulation of estimation error
- Inter-BS distance of 100 meters order

## **Conclusion and Future Work**

 Conventional beam alignments cannot support high speed train application • Beam alignment leveraging position info could provide multi-Gbps data rate



This research was partially supported by the U.S. Department of Transportation through the Data-Supported **Transportation Operations and Planning (D-STOP) Tier 1 University Transportation Center.** 

## collaborate. innovate. educate.