

CENTER FOR TRANSPORTATION RESEARCH

BACKGROUND

Unexplained microcracks found in in-service, pre-stressed concrete girders with low water-cementitious ratios, have led to concerns about the future integrity of these girders. In 2016:

- Over 90% of new bridges in Texas built were with prestressed concrete.
- Over 900,000 linear feet of prestressed concrete beams was fabricated.
- •\$239.3 million of public money was spent on maintenance of bridges. While commercially available service life models can be used to estimate the service life of girders, it is not possible to account for cracking in these models. Hence, it is important to create a service life model that can account for not only the extent of cracking, but also the temporal behavior of cracking.




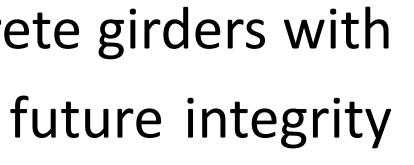
Fig: Typical pre-stressed girder showing surface microcracking

OBJECTIVES

- Determine the likelihood of long-term material and structural problems occurring from these cracks and thereby, improve the understanding of the temporal behavior of these microcracks on:
 - •<u>Mechanical Properties</u> of Concrete.
 - Loss in <u>Durability</u>.
- Utilize the temporal data to develop a model for prediction of remaining <u>service life.</u>

EVALUATING LONG-TERM DURABILITY AND PERFORMANCE OF PRE-STRESSED CONCRETE BEAMS WITH EXTENSIVE SURFACE CRACKING

Presenters: Savitha Sagari Srinivasan and Dr. Raissa Ferron

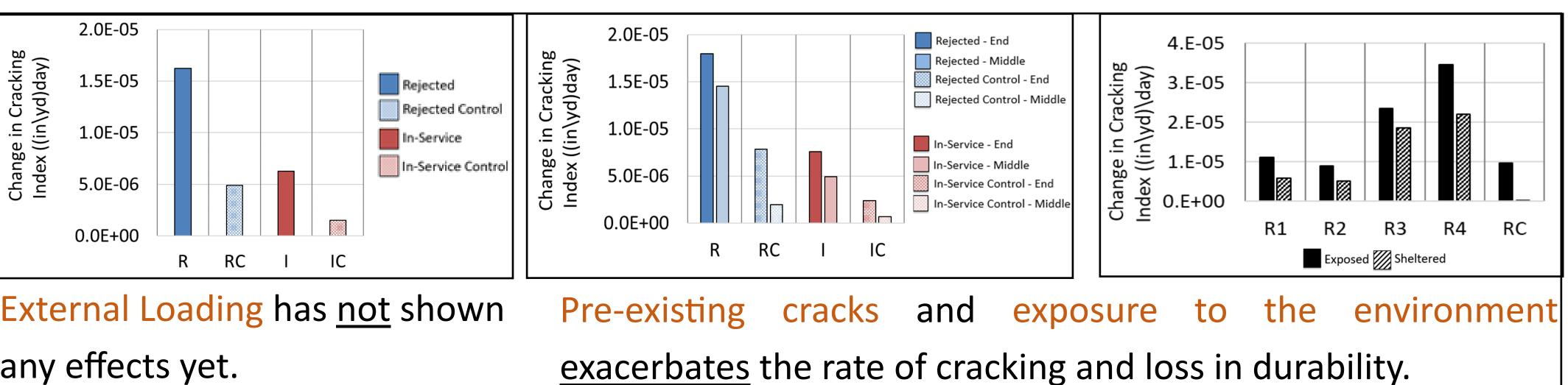




8.Validate Model

RESULTS, CONCLUSIONS AND FUTURE WORK

The following results were seen over a one year period:



any effects yet.

- Non measurements and field measurements.
- and durability properties of

concrete.

This project was supported under TxDOT Project 0-6922, Evaluating Long-term Durability and Performance of Prestressed Concrete Beams with Extensive Surface Cracking.

THE UNIVERSITY OF ------ AT AUSTIN -------

• All girders have exhibited an increase in overall cracking and loss in durability.

Temporal Evolution of Cracking Index in Girders

destructive test RA C AS M SHO AS IN THE SHORE SO AS A SHORE cores on correlate with durability and strength parameters, allowing for comparison of laboratory • Microcracks play an important role in the deterioration. Additional field visits will be UPV - Pulse Velocity CS—Compressive Strength ACW conducted to determine the SR—Surface Resistivity BR—Bulk Resistivity extent of the effect that ACW—Average Crack Width microcracking on the strength CI—Cracking Index RMT RMT—Rapid Migration Test

MOE– Modulus of Elasticity

Correlation Coefficients

ACKNOWLEDGEMENTS

collaborate. innovate. educate.